



Data sheet

Product data

Product description	HELIX V3605/2-4/16/E/KS/400-50

Hydraulic data

Minimum efficiency index (MEI)	≥0.7
Maximum inlet pressure <i>p inl</i>	10 bar
Maximum operating pressure PN	16 bar
Discharge port	DN 65
Min. fluid temperature T_{\min}	-20 °C
Max. fluid temperature $T_{\rm max}$	120 °C
Min. ambient temperature \mathcal{T}_{\min}	-15 °C
Max. ambient temperature $T_{\rm max}$	50 °C

Motor data

Mains connection	3~400 V, 50 Hz
Voltage tolerance	±10 %
Rated power P ₂	15 kW
Motor efficiency class	IE3
Rated current $I_{\rm N}$	26.7 A
Rated speed <i>n</i>	2900 1/min
Power factor $cos\ arphi_{100}$	0.88
Activation type	Star-Delta (Y∆)
Motor efficiency 50% $\eta_{\rm M}$ 50%	90.2 %
Motor efficiency 75% $\eta_{\rm M}$ 75%	91.8 %
Motor efficiency 100% $\eta_{ m M}$ 100%	91.9 %
Insulation class	F
Protection class motor	IP55

Materials

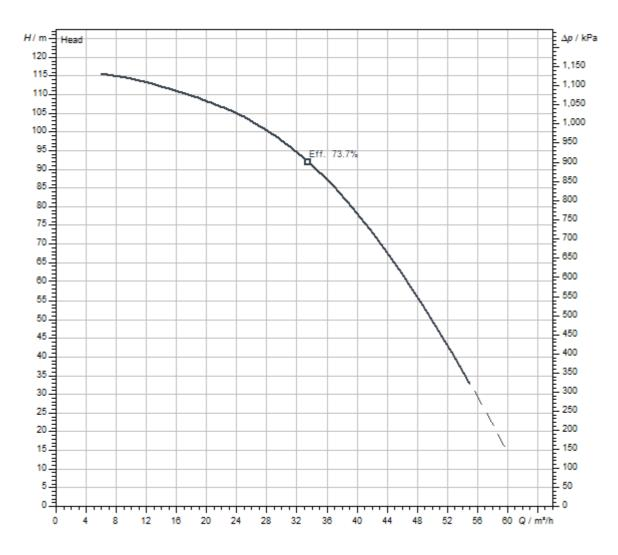
Pump housing	Grey cast iron	
Impeller	Stainless steel	
Shaft	Stainless steel	
Mechanical seal	BQ1EGG	
Gasket material	EPDM	

Installation dimensions

Pipe connection on the suction side <i>DNs</i>	DN 65
Pipe connection on the discharge side <i>DNd</i>	DN 65



Pump curves

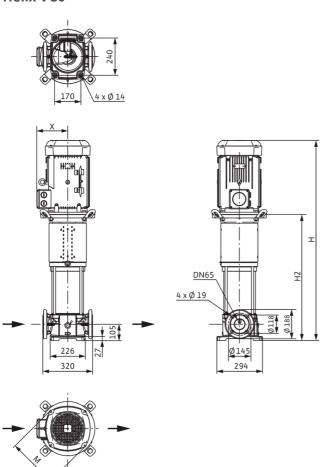


Fluid media	Water 100 %
Fluid temperature <i>T</i>	20.00 °C
speed at duty point <i>n hydr. @ OP</i>	2,981 1/min



Dimensions and dimensions drawings

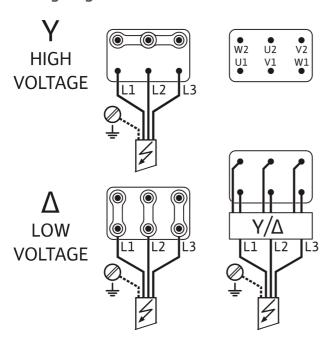
Helix V 36



Dimensions H	1365 mm
Dimensions H1	187 mm
Dimensions L1	160 mm
Dimensions X	200 mm
Dimensions \emptyset g	302 mm
Pipe connection on the suction side <i>DNs</i>	DN 65
Pipe connection on the discharge side <i>DNd</i>	DN 65
Motor diameter <i>X</i>	218 mm



Wiring diagram



Ordering information

Product data

Brand	Wilo
Product description	HELIX V3605/2-4/16/E/KS/400-50
Article number	4183408
EAN number	4048482356327
Colour	green/silver
Minimum order quantity	1
Date of sales availability	2014-03-01

Packaging

Packaging type	One-way pallet	
Packaging property	Transport packaging	
Pieces per pallet	1	
Number per layer	1	

Dimension, weight

Length with packaging	1600 mm
Length L	320 mm
Height with packaging	650 mm
Height <i>H</i>	1365 mm
Width with packaging	800 mm
Width W	296 mm
Gross weight, approx. <i>m</i>	209 kg
Net weight, approx. <i>m</i>	179 kg



Tender text

Highly efficient high-pressure multistage centrifugal pump in vertical design with in-line connections.

The non self-priming high-pressure multistage centrifugal pump has a compact overall design and is particularly efficient and easy to maintain. The pump shaft and the motor shaft of the IEC standard motor are connected by means of a clamp coupling, while a separate lantern roller bearing ensures optimum admission of axial thrusts. Intermediate bearings in the hydraulics and corrosion-resistant shaft due to stainless steel sleeve ensure a long service life. Special, permanently attached lifting eyes enable easy pump installation.

The pump is suitable for water supply, water distribution and pressure boosting, industrial recirculation systems, process water and closed cooling circuits. It can also be used in fire extinguishing systems, washing systems as well as for irrigation.

Special features/product advantages

- > Efficiency-optimised, laser-welded 2D/3D hydraulics, flow and degassing optimised
- > Corrosion-resistant impellers, guide vanes and stage housings
- > Flow and NPSH-optimised pump housing
- Maintenance-friendly design with particularly robust coupling guard
- Drinking water approval for pumps with parts that come in contact with the fluid made of stainless steel (EPDM version)

Operating Data

Product data

Min. fluid temperature $T_{ m min}$	-20 °C
Max. fluid temperature $T_{\rm max}$	120 °C
Max. ambient temperature $T_{\sf max}$	50 °C
Maximum operating pressure PN	16 bar
Maximum inlet pressure <i>p inl</i>	10 bar
Minimum efficiency index (MEI)	≥0.7

Scope of delivery

- > Wilo-Helix V high-pressure multistage centrifugal pump
- > Installation and operating instructions

Design notes

- > Motor protection for 3-phase motor is to be provided on request or onsite
- > Single-phase AC motor equipped with built-in thermal motor protection and capacitor
- > In its standard position, the terminal box is aligned with the suction flange, but this can be changed if necessary
- > The Wilo-Helix V is equipped with a user-friendly mechanical seal in a cartridge design and standard gasket for easy maintenance
- > The spacer coupling (from ≥ 7.5 kW) allows the mechanical seal to be replaced without removing the motor
- > The flexible lantern design, which is available in two alignments, enables direct access to the mechanical seal
- > For pump versions PN16, PN25 and Pmax = 30 bar, round counter flanges in cast iron or stainless steel, screws, nuts and gaskets are available as accessories
- > Bypass sets are available as accessories
- > The Wilo-Helix V(F) VdS certified version upon request

Motor data

Mains connection	3~400 V, 50 Hz
Voltage tolerance	±10 %
Rated power P ₂	15 kW
Motor efficiency class	IE3
Rated current $I_{\rm N}$	26.7 A
Rated speed <i>n</i>	2900 1/min
Power factor $cos\ arphi_{100}$	0.88
Motor efficiency 50% $\eta_{ m M}$ 50%	90.2 %
Motor efficiency 75% $\eta_{\rm M}$ 75%	91.8 %
Motor efficiency 100% η _M 100%	91.9 %
Insulation class	F
Protection class	IP55



Materials

Pump housing	Grey cast iron
Impeller	Stainless steel
Shaft	Stainless steel
Shaft seal	BQ1EGG
Gasket material	EPDM

Installation dimensions

Pipe connection on the suction side <i>DNs</i>	DN 65	
Pipe connection on the discharge side <i>DNd</i>	DN 65	

Ordering information

Brand	Wilo
Product description	HELIX V3605/2-4/16/E/KS/400-50
Net weight, approx. <i>m</i>	179 kg
Article number	4183408



Installation type

In inlet mode

Counter flange (stainless steel)	
Stainless steel counter flange (round, 2 piece), PN 25/PN 40 DN 65	4038594
Counter flange (steel)	
Steel counter flange (round, 2 piece), PN 25/PN 40 DN 65	4038593
Stainless steel compensator	
Stainless steel compensator DN 65, PN 16	2514242
Baseplate	
Base plate	4157154

Level control with fault signal

-						
ы	021	CV	vitc	n I	ML	M (1)

Float switch WAO 65, 10 m cable	2006027
Float switch WAO 65, 20 m cable	2004429
Float switch WAO 65, 30 m cable	2004430
Float switch WAO 65, 5 m cable	503211595

Level control without fault signal

Float switch WAO

Float switch WAO 65, 10 m cable	2006027
Float switch WAO 65, 20 m cable	2004429
Float switch WAO 65, 30 m cable	2004430
Float switch WAO 65, 5 m cable	503211595

Pressure control with fault signal

Wilo-EFC

EFC15 3x380-480V 50/60Hz IP55	2193440
Sensor kit	

Sensor kit	2501886	



Mechanical accessories

Bypass line

Bypass	

Bypass line for Helix and Medana CV1-L series

4230276

Pipe installation

Counter flange (stainless steel)

Stainless steel counter flange (round, 2 piece), PN 25/PN 40 DN 65

4038594

Counter flange (steel)

Steel counter flange (round, 2 piece), PN 25/PN 40 DN 65

4038593

Stainless steel compensator

Stainless steel compensator DN 65, PN 16

2514242

Wall fixation/installation on a base

Baseplate

Base plate

4157154



Electrical accessories

Pump control

۱A	/il	n-	Е	Е	r

EFC15 3x380-480V 50/60Hz IP55	2193440

Pump control/accessories

Low-water cut-out switchgear kit for domestic water systems

low-water cut-out switchgear kit WMS G 11/4	4204510
low-water cut-out switchgear kit WMS G2	4204512

Output filter EFC (150-500 m cable length)

32 A sin IP54 Wilo-EFC filter	6084565
38 A sin IP00 Wilo-EFC filter	6084580
38 A sin IP20 Wilo-EFC filter	6084906

Output filter EFC du/dt (up to 150m cable length)

40 A du/dt IP54 Wilo-EFC filter	6084544
40 A du/dt IP00 Wilo-EFC filter	6084548
40 A du/dt IP20 Wilo-EFC filter	6084553

Pressure control

Pressure sensor for systems

Pressure sensor, 0 - 6 bar	2550660
Pressure sensor, 0 - 10 bar	2550661
Pressure sensor, 0 - 16 bar	2550662
Pressure sensor, 0 - 25 bar	2550663
Pressure sensor, 0 - 40 bar	2550664

Sensor kit

Sensor kit	2501886
------------	---------

Level control

Float switch WA

Float switch WA65 with 5 m cable	503211390
Float switch WA65 with 10 m cable	503211893
Float switch WA65 with 20 m cable	2004431
Float switch WA65 with 30 m cable	2004432

Surcharge for thermistor sensor (high-pressure centrifugal pumps)



HDK_KLF

Float switch WA KR1 S with 5 m cable	6082806
Float switch WA KR1 S with 10 m cable	6082807
Float switch WA65 (PSN-X) with 20 m cable	6088843
Float switch WA65 (PSN-X) with 10 m cable	6088844
Float switch WA65 (PSN-X) with 5 m cable	6088845
Float switch WAO	
Float switch WAO 65, 5 m cable	503211595
Float switch WAO 65, 10 m cable	2006027
Float switch WAO 65, 20 m cable	2004429
Float switch WAO 65, 30 m cable	2004430
Motor protection	
PTC thermistor tripping unit	
PTC thermistor tripping unit	509275993
Surcharge for thermistor sensor (high-pressure centrifugal pumps)	



Services

With Wilo as your partner, you can not only be sure of choosing high-quality product solutions, but also of benefiting from a comprehensive, worry-free package of well thought-out services. We collaborate to develop a service concept tailored to your individual needs; with our expertise and personal consultancy, we make sure that the operation of your systems is as energy-efficient, reliable and economical as possible. All the while our competent Wilo service technicians are ready to assist you with fast, reliable and on-time support.

Recommended services

Maintenance BASIC Booster Set 1-2 pumps	2160453
Maintenance COMFORT Booster Set 1-2 pumps	2160468
Maintenance PREMIUM Booster Set 1-2 pumps	2160483
Commissioning Booster Set 1-2 pumps	2216414

More suitable services

Service Package L Booster Set 1-2 pumps	2216420
Service Package M Booster Set 1-2 pumps	2216419
Service Package S Booster Set 1-2 pumps	2216418
Wilo-Live Assistant Service	2216415
Extended Warranty Booster Set 1-2 pumps	2216416
Extended Warranty Booster See (*2 paints)	2210410
Supervision Booster Set 1-2 pumps	2216412
Installation Booster Set 1-2 pumps	2216413
System Optimisation Booster Set 1-2 pump	2216410
Energy Solutions Booster Set 1-2 pumps	2216411
Repair Booster Set 1-2 pumps	2216417