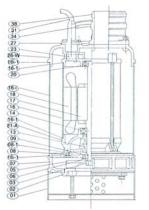
# RST22/RST37/RST55/RST75

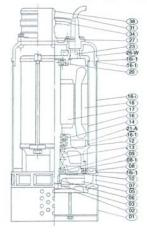


### 

#### RST22-RST37



RST55-RST75



#### APPLICATION

- New designed double frame case for circumferential flow assuring superior motor xcooling effect.
- Heavy duty designed electric motor for continous use with thermal overload protection against overheating.
- Top discharge outlet.
- Coil for dry type motor can be rewound without removal of stator from motor frame.
- Long Lasting durability for continous running.
- Shaft with Stainless sleeve, protect shaft long running without damage.
- Impeller, motor casing, outer pump casing, shaft, strainer, all bolt and screws in stainless stelel AISI 304. Impeller also available in high chror hard case iron.
- Double mechanical seal. (1 x silicon + 1 x carbon).
- Agricultre irrigation.
- Transfer of seawater.
- Aquatic displays, waterfalls, fountains.
- Bilge pump for boat and vessels.
- Construction yard.
- Suitable for drainage lightly waste water also for water including abrsive solids.

#### RST22/RST37

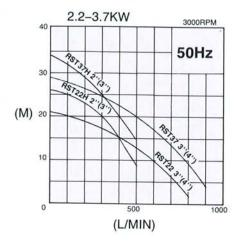
NO.	DESCRIPTION	MATERIAL	NO.	DESCRIPTION	MATERIAL	
01	STRAINER	SUS 304	161-1	GASKET	NBR	
02	SUCTION COVER	FCD 400	17	ROTOR	SUS 304	
03	NUT	SUS 304	18	STATOR	SUS 304	
05	IMPELLER	FCD 400	20	BEARING (UPPER)		
06	KEY	SUS 304	21A	MOTOR BOTTOM COVER	FCD 400	
07	PUMP HOUSING	FCD 400	16-1	GASKET	NBR	
08	OIL CHAMBER	FC 200	23	OVERLOAD PROTECTOR		
08-1	GASKET	NBR	26W	UPPER COVER	FC 200	
09	LIP SEAL (LOWER)	NBR	27	CABLE GLAND	SUS 304	
13	MECHANICAL	SIC/CAR	31	CABLE	PVC	
14	BEARING (LOWER)		34	HANDLE	FCD 400	
16	MOTOR CASE	SUS 304	38	DISCHARGE OUTLET	FC 200	
161	OUTER PUMP CASE	SUS 304				

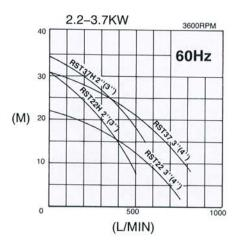
#### RST55/RST75

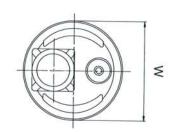
NO.	DESCRIPTION	MATERIAL	NO.	DESCRIPTION	MATERIAL	
01	STRAINER	SUS 304	161	OUTER PUMP CASE	SUS 304	
02	SUCTION COVER	FCD 400	17	ROTOR	SUS 304	
03	NUT	SUS 304	18	STATOR	SUS 304	
05	IMPELLER	FCD 400	20	BEARING (UPPER)		
06	KEY	SUS 304	21A	MOTOR BOTTOM COVER	FC 200	
07	PUMP HOUSING	FCD 400	16-1	GASKET	NBR	
08	OIL CHAMBER	FCD 400	23	OVERLOAD PROTECTOR		
09	LIP SEAL (LOWER)	NBR	26W	UPPER COVER	FC 200	
10	SLEEVE	SUS 304	161-1	GASKET	NBR	
12	LIP SEAL (UP)	NBR	27	CABLE GLAND	SUS 304	
13	MECHANICAL	SIC/CAR	31	CABLE	PVC	
14	BEARING (LOWER)		34	HANDLE	FCD 400	
16	MOTOR CASE	SUS 304	38	DISCHARGE OUTLET	FC 200	

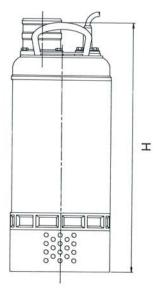
### □ Performance Curves

#### □ Dimensions

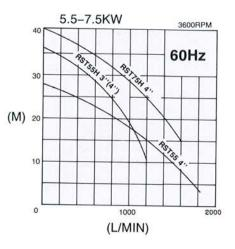








#### 5.5-7.5KW 3000RPM 5.0Hz 5.0Hz 5.0Hz 5.5-7.5KW 5.5-7.5KW



## □ Specifications

Pump		Discharge Voltage (mm) 50Hz or 60Hz	Continuous		Weight	Dimension(mm)		
type			50Hz or 60Hz	Head m	Capacity L/min	kg	н	W
RST22H	3	2''/3''		20	300	50	530	250
RST22	3	3''/4''		15	410	50	530	250
RST37H	5	2''/3''	3 phase	25	300	55	535	250
RST37	5	3''/4''		20	500	55	535	250
RST55H	7.5	3''/4''	220-460V	25	680	70	600	250
RST55	7.5	4''		20	810	70	640	250
RST75H	10	4''		30	880	75	640	250