

Date: 20/08/2019

Qty. | Description

1 | TPE 100-170/4 A-F-A-BQQE



Product No.: 99113706

Single-stage, close-coupled, volute pump with in-line suction and discharge ports of identical diameter. The pump is of the top-pull-out design, i.e. the power head (motor, pump head and impeller) can be removed for maintenance or service while the pump housing remains in the pipework.

TPE 100-170/4 A-F-A-BQQEThe pump is fitted with an unbalanced rubber bellows seal. TPE 100-170/4 A-F-A-BQQETPE 100-170/4 A-F-A-BQQETPE 100-170/4 A-F-A-BQQETPE shaft seal is according to EN 12756. Pipework connection is via PN 16 DIN flanges (EN 1092-2 and ISO 7005-2).

Pipework connection is via PN 16 DIN flanges (EN 1092-2 and ISO 7005-2).

The pump is fitted with a fan-cooled, permanent-magnet synchronous motor. The motor efficiency is classified as IE5 in accordance with IEC 60034-30-2.

The motor includes a frequency converter and PI controller in the motor terminal box. This enables continuously variable control of the motor speed, which again enables adaptation of the performance to a given requirement.

Further product details

A control panel enables setting of required setpoint as well as setting of pump to "Min." or "Max." operation or to "Stop". The control panel has indicator lights for "Operation" and "Fault".

Communication with the pump is possible by means of the Grundfos GO Remote (accessory). The remote control enables further settings as well as reading out of a number of parameters such as "Actual value", "Speed", "Power input" and total "Power consumption".

An operating panel on the motor terminal box enables setting of required setpoint as well as setting of pump to "Min." or "Max." operation or to "Stop". The Grundfos Eye indicator on the operating panel provides visual indication of pump status:

- "Power on": Motor is running (rotating green indicator lights) or not running (permanently green indicator lights)
- "Warning": Motor is still running (rotating yellow indicator lights) or has stopped (permanently yellow indicator lights)
- "Alarm": Motor has stopped (flashing red indicator lights).

Communication with the pump is possible by means of Grundfos GO Remote (accessory). The remote control enables further settings as well as reading out of a number of parameters such as "Actual value", "Speed", "Power input" and total "Power consumption".

The product's minimum efficiency index (MEI) is greater or equal to 0.70. This is by the Commission Regulation (EU) considered as an indicative benchmark for best-performing water pump available on the market as from 1 January 2013.

Pump

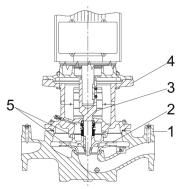
Pump housing and pump head are electrocoated to improve the corrosion resistance.

Electrocoating includes:

- 1) Alkaline-based cleaning.
- 2) Pretreatment with zinc phosphate coating.
- 3) Cathodic electrocoating (epoxy).
- 4) Curing of paint film at 200-250 °C.



Date: 20/08/2019



- 1: Pump housing
- 2: Impeller
- 3: Stub shaft
- 4: Pump head/motor stool
- 5: Wear rings

The pump housing is provided with a replaceable brass neck ring to reduce the amount of liquid running from the outlet side of the impeller to the inlet side. The impeller is secured to the shaft with a nut.

The pump is fitted with an unbalanced rubber bellows seal with torque transmission across the spring and around the bellows. Due to the bellows, the seal does not wear the shaft, and the axial movement is not prevented by deposits on the shaft.

Primary seal:

- Rotating seal ring material: silicon carbide (SiC)
- Stationary seat material: silicon carbide (SiC)

This material pairing is used where higher corrosion resistance is required. The high hardness of this material pairing offers good resistance against abrasive particles.

Secondary seal material: EPDM (ethylene-propylene rubber)

EPDM has excellent resistance to hot water. EPDM is not suitable for mineral oils.

A circulation of liquid through the duct of the air vent screw ensures lubrication and cooling of the shaft seal. The flanges have tappings for mounting of pressure gauges.

The motor stool forms connection between the pump housing and the motor, and is equipped with a manual air vent screw for venting of the pump housing and the shaft seal chamber. The sealing between motor stool and pump housing is an O-ring.

The central part of the motor stool is provided with guards for protection against the shaft and coupling. The pump shaft is fastened directly on the motor shaft with key and set screws.

Motor

The motor is a totally enclosed, fan-cooled motor with principal dimensions to IEC and DIN standards. Electrical tolerances comply with IEC 60034.

The motor is flange-mounted with free-hole flange (FF).

Motor-mounting designation in accordance with IEC 60034-7: IM B 5, IM V 1 (Code I) / IM 3001, IM 3011 (Code II).

The motor efficiency is classified as IE5 in accordance with IEC 60034-30-2.

The motor requires no external motor protection. The motor control unit incorporates protection against slow- and quick-rising temperatures, e.g. constant overload and stalled conditions.

TPE 100-170/4 A-F-A-BQQEThe terminal box holds terminals for these connections:

- one dedicated digital input
- two analog inputs, 0(4)-20 mA, 0-5 V, 0-10 V, 0.5 3.5 V
- 5 V voltage supply to potentiometer and sensor
- · one configurable digital input or open-collector output
- · Grundfos Digital Sensor input and output



Date: 20/08/2019

Qty. | Description

- 24 V voltage supply for sensors
- · two signal-relay outputs (potential-free contacts)
- · GENIbus connection
- · interface for Grundfos CIM fieldbus module.

TPE 100-170/4 A-F-A-BQQEThe terminal box holds terminals for these connections:

- one dedicated digital input
- two analog inputs, 0(4)-20 mA, 0-5 V, 0-10 V, 0.5 3.5 V
- 5 V voltage supply to potentiometer and sensor
- one configurable digital input or open-collector output
- Grundfos Digital Sensor input and output
- 24 V voltage supply for sensors
- two signal relay outputs (potential-free contacts)
- the two power heads communicate via wireless GENIair or wired GENI connection
- interface for Grundfos CIM fieldbus module.

Technical data

Controls:

Frequency converter: Built-in

Liquid:

Pumped liquid: Water Liquid temperature range: -25 .. 120 °C

Selected liquid temperature: 20 °C

Density at selected liquid temperature: 998.2 kg/m³

Technical:

Pump speed on which pump data are based: 1455 rpm

Rated flow: 93 m³/h
Rated head: 15.4 m
Actual impeller diameter: 222 mm
Primary shaft seal: BQQE

Curve tolerance: ISO9906:2012 3B

Materials:

Pump housing: Cast iron

EN-JL1040 ASTM A48-40 B

Impeller: Cast iron

EN-JL1030 ASTM A48-30 B

Installation:

Range of ambient temperature: -20 .. 50 °C

Maximum operating pressure: 16 bar

Flange standard: DIN

Pipe connection: DN 100

Pressure rating: PN 16

Port-to-port length: 550 mm

Flange size for motor: FF265

Electrical data:

Motor type: 132SG
IE Efficiency class: IE5
Rated power - P2: 5.5 kW
Mains frequency: 50 Hz
Rated voltage: 3 x 380-500 V
Rated current: 10.5-8.40 A



Date: 20/08/2019

Qty. | Description

Cos phi - power factor: 0.92-0.88 Rated speed: 180-2200 rpm

Efficiency: 91.9%
Motor efficiency at full load: 91.9 %
Enclosure class (IEC 34-5): IP55
Insulation class (IEC 85): F

Motor No: 98971184

Others:

Minimum efficiency index, MEI ≥: 0.70

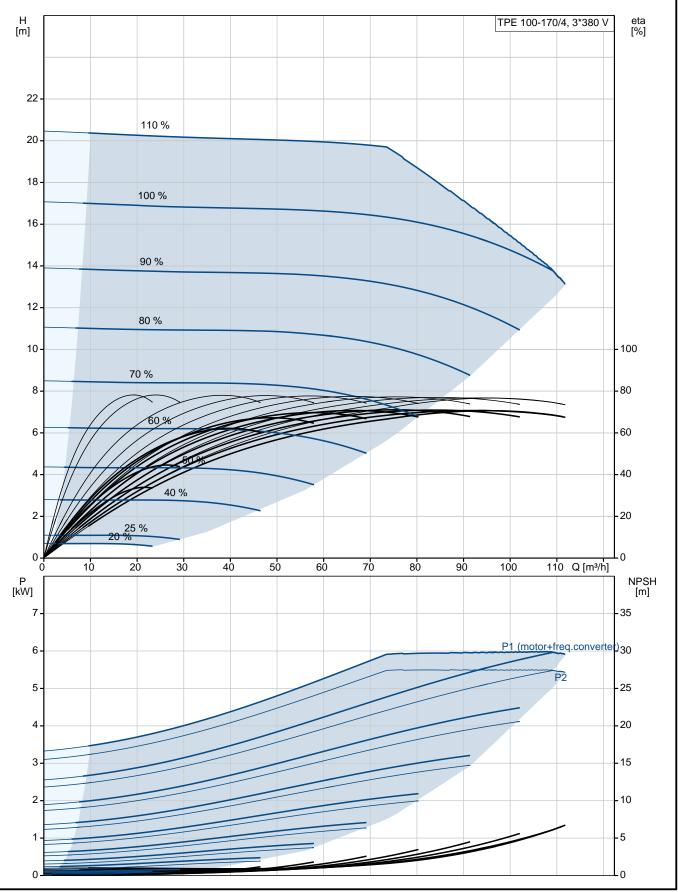
ErP status: EuP Standalone/Prod.

Net weight: 149 kg
Gross weight: 168 kg
Shipping volume: 1.14 m³
Danish VVS No.: 382056170



Date: 20/08/2019

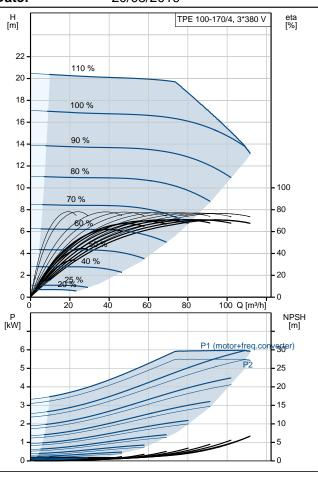
99113706 TPE 100-170/4 A-F-A-BQQE 50 Hz

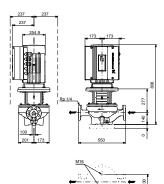





Date: 20/08/2019

| Description | Value |
|--|-----------------------------|
| General information: | |
| Product name: | TPE 100-170/4 A-F-A-BQQE |
| Product No: | 99113706 |
| EAN number: | 5712607014711 |
| | 5712607014711 |
| Technical: | |
| Pump speed on which pump data are based: | 1455 rpm |
| Rated flow: | 93 m³/h |
| Rated head: | 15.4 m |
| Head max: | 170 dm |
| Actual impeller diameter: | 222 mm |
| Primary shaft seal: | BQQE |
| Curve tolerance: | ISO9906:2012 3B |
| Pump version: | A |
| Model: | Α |
| Materials: | |
| Pump housing: | Cast iron |
| | EN-JL1040 |
| | ASTM A48-40 B |
| Impeller: | Cast iron |
| • | EN-JL1030 |
| | ASTM A48-30 B |
| Material code: | A |
| Installation: | |
| Range of ambient temperature: | -20 50 °C |
| Maximum operating pressure: | 16 bar |
| Flange standard: | DIN |
| Pipe connection: | DN 100 |
| Pressure rating: | PN 16 |
| Port-to-port length: | 550 mm |
| Flange size for motor: | FF265 |
| Connect code: | F |
| Liquid: | |
| Pumped liquid: | Water |
| Liquid temperature range: | -25 120 °C |
| Selected liquid temperature: | 20 °C |
| Density at selected liquid temperature: | 998.2 kg/m³ |
| Electrical data: | |
| Motor type: | 132SG |
| IE Efficiency class: | IE5 |
| Rated power - P2: | 5.5 kW |
| Mains frequency: | 50 Hz |
| Rated voltage: | 3 x 380-500 V |
| Rated current: | 10.5-8.40 A |
| Cos phi - power factor: | 0.92-0.88 |
| Rated speed: | 180-2200 rpm |
| Efficiency: | 91.9% |
| Motor efficiency at full load: | 91.9 % |
| Enclosure class (IEC 34-5): | IP55 |
| Insulation class (IEC 85): | F |
| Motor protec: | YES |
| Motor No: | 98971184 |
| Controls: | |
| Control panel: | HMI200 - Standard |
| Function Module: | FM300 - Advanced |
| Frequency converter: | Built-in |
| Others: | |









Date: 20/08/2019

| Description | Value |
|----------------------------------|----------------------|
| Minimum efficiency index, MEI ≥: | 0.70 |
| ErP status: | EuP Standalone/Prod. |
| Net weight: | 149 kg |
| Gross weight: | 168 kg |
| Shipping volume: | 1.14 m³ |
| Config. file no: | 99100732 |
| Danish VVS No.: | 382056170 |



Date: 20/08/2019

99113706 TPE 100-170/4 A-F-A-BQQE 50 Hz

