

Date: 11/13/2018

Position | Count | Description

1 SL1.80.100.30.4.50D.C



Product photo could vary from the actual product

Product No.: 98625966

Non-self-priming, single-stage, centrifugal pump designed for handling wastewater, process water and unscreened raw sewage.

The pump is designed for intermittent and continous operations in submerged installation. The revolutionary S-tube® impeller provides free spherical passage of solids up to 3 1/8 in and is suitable for wastewater with a dry matter content of up to 3 %.

A unique stainless-steel clamp assembling system enables quick and easy disassembly of the pump from the motor unit for service and inspection. No special tools are required. Pipework connection is via a DIN flange.

Controls:

Moisture sensor: with moisture sensors Water-in-oil sensor: without water-in-oil sensor

Liquid:

Pumped liquid: any viscous fluid

Maximum liquid temperature: 104 °F
Density: 62.29 lb/ft³

Technical:

Type of impeller: S-TUBE
Maximum particle size: 3 1/8 in
Primary shaft seal: SIC/SIC

Secondary shaft seal: CARBON/CERAMICS
Approvals on nameplate: CE, EN12050-1
Curve tolerance: ISO9906:2012 3B2

Materials:

Pump housing: Cast iron (EN-GJL-250)

EN-GJL-250

Impeller: Cast iron (EN-GJL-250)

EN-GJL-250

Motor: EN-GJL-250

Installation:

Maximum ambient temperature: 104 °F Flange standard: DIN Pump inlet: 100 Pump outlet: 100 Pressure stage: PN 10 Maximum installation depth: 65.62 ft Frame range: C



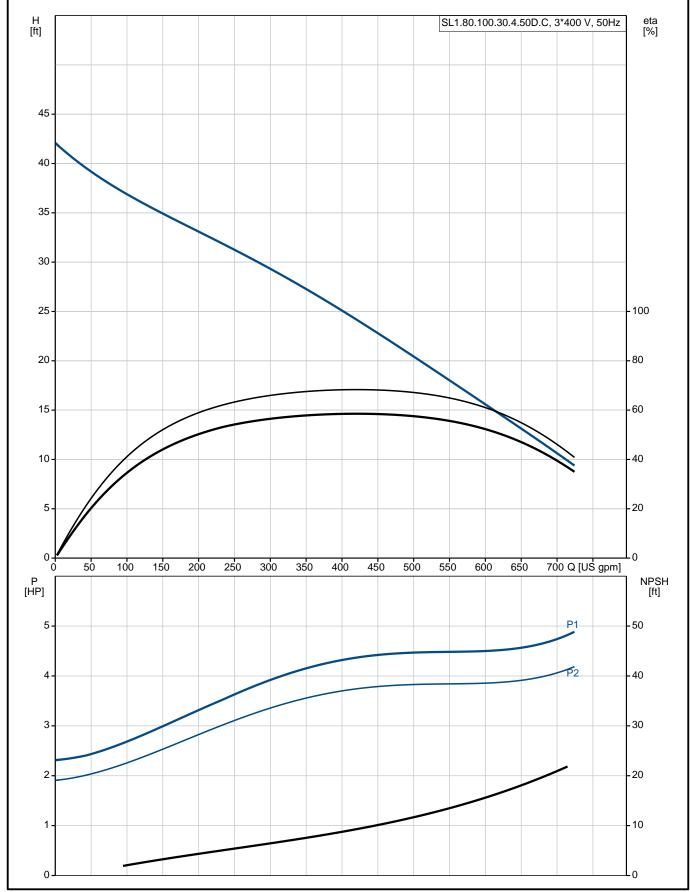
Date: 11/13/2018

			Date.	11/13/2010
Position	Count	Description		
		Electrical data:		
		Power input - P1:	3.7 kW	
		Rated power - P2:	4 HP	
		Main frequency:	50 Hz	
		Rated voltage:	3 x 380-415 V	
		Voltage tolerance:	+10/-10 %	
		Max starts per. hour:	20	
		Rated current:	8.0-7.0 A	
		Cos phi - power factor:	0.77	
		Cos phi - p.f. at 3/4 load:	0.69	
		Cos phi - p.f. at 1/2 load:	0.57	
		Rated speed:	1453 rpm	
		Motor efficiency at full load:	85.7 %	
		Motor efficiency at 3/4 load:	85.6 %	
		Motor efficiency at 1/2 load:	83.6 %	
		Number of poles:	4	
		Start. method:	direct-on-line	
		Enclosure class (IEC 34-5):	IP68	
		Insulation class (IEC 85):	Н	
		Explosion proof:	no	
		Length of cable:	33 ft	
		Cable type:	LYNIFLEX	
		Others:		
		Net weight:	290 lb	
		Country of origin:	HU	
		Custom tariff no.:	84137021	



Date: 11/13/2018

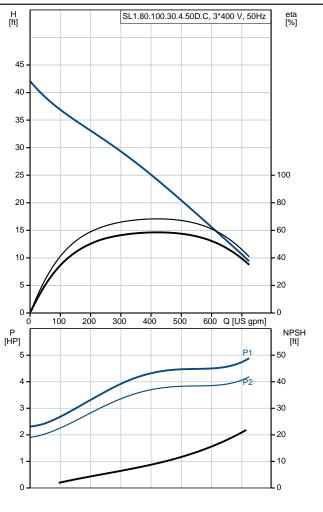
98625966 SL1.80.100.30.4.50D.C 50 Hz





Date: 11/13/2018

Description	Value
General information:	
Product name:	SL1.80.100.30.4.50D.C
Product No.:	98625966
EAN:	5711498463400
Technical:	
Max flow:	722 US gpm
Head max:	42 ft
Type of impeller:	S-TUBE
Maximum particle size:	3 1/8 in
Primary shaft seal:	SIC/SIC
Secondary shaft seal:	CARBON/CERAMICS
Approvals on nameplate:	CE, EN12050-1
Curve tolerance:	ISO9906:2012 3B2
Cooling jacket:	without cooling jacket
Materials:	9
Pump housing:	Cast iron (EN-GJL-250)
1	EN-GJL-250
mpeller:	Cast iron (EN-GJL-250)
	EN-GJL-250
Motor:	EN-GJL-250
nstallation:	LIN-OJL-230
Maximum ambient temperature:	104 °F
Flange standard:	DIN
Pump inlet:	100
•	
Pump outlet:	100 DN 40
Pressure stage:	PN 10
Maximum installation depth:	65.62 ft
nst dry/wet:	SUBMERGED
nstallation:	Vertical
Frame range:	С
iquid:	
Pumped liquid:	any viscous fluid
Maximum liquid temperature:	104 °F
Density:	62.29 lb/ft ³
Electrical data:	
Power input - P1:	3.7 kW
Rated power - P2:	4 HP
Main frequency:	50 Hz
Rated voltage:	3 x 380-415 V
Voltage tolerance:	+10/-10 %
Max starts per. hour:	20
Rated current:	8.0-7.0 A
Cos phi - power factor:	0.77
Cos phi - p.f. at 3/4 load:	0.69
Cos phi - p.f. at 1/2 load:	0.57
Rated speed:	1453 rpm
Motor efficiency at full load:	85.7 %
Motor efficiency at 3/4 load:	85.6 %
Motor efficiency at 1/2 load:	83.6 %
Number of poles:	4
Start, method:	direct-on-line
Enclosure class (IEC 34-5):	IP68
Insulation class (IEC 85):	Н
Explosion proof:	NO THERMAL SWITCH
Motor protection: Length of cable:	THERMAL SWITCH
Length of cable:	33 ft
Cable type:	LYNIFLEX





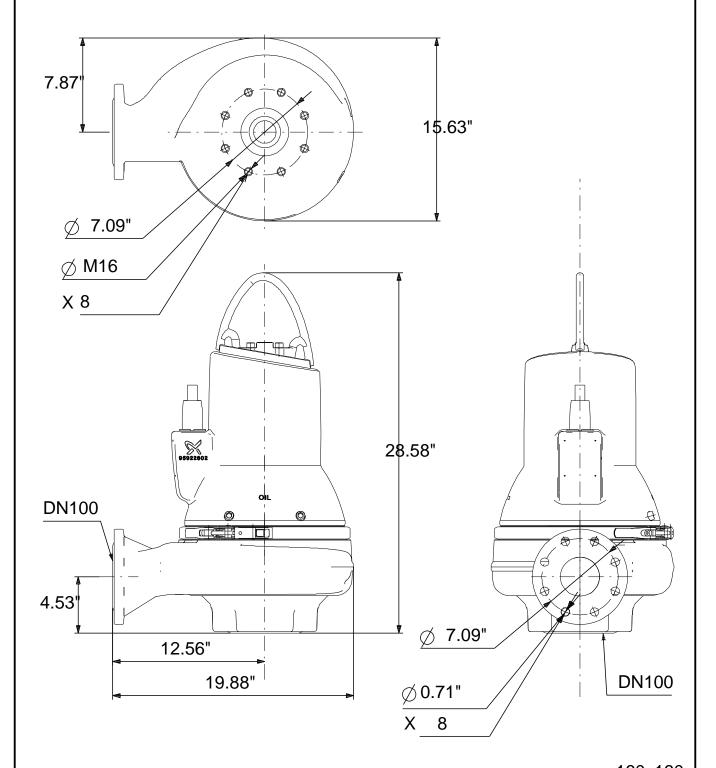
Date: 11/13/2018

Description	Value
Control box:	not included
Moisture sensor:	with moisture sensors
Water-in-oil sensor:	without water-in-oil sensor
Others:	
Net weight:	290 lb
Country of origin:	HU
Custom tariff no.:	84137021



Date: 11/13/2018

98625966 SL1.80.100.30.4.50D.C 50 Hz



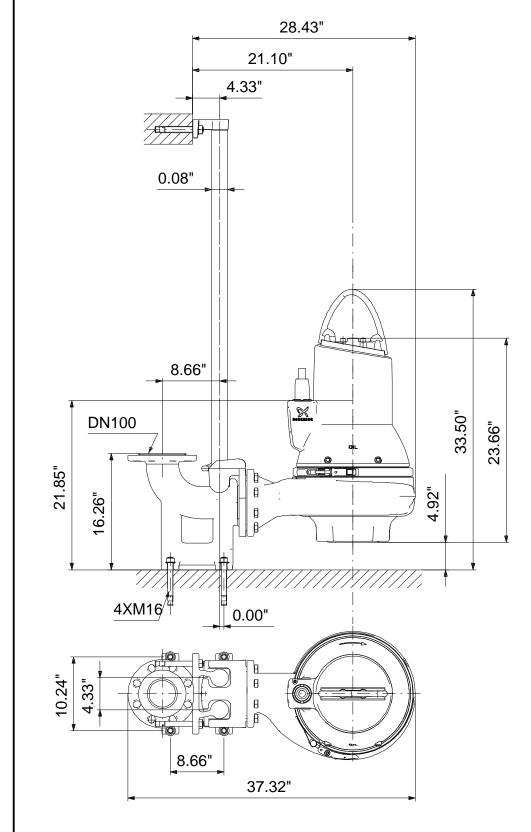
160x160

Note! All units are in [mm] unless otherwise stated. Disclaimer: This simplified dimensional drawing does not show all details.



Date: 11/13/2018

98625966 SL1.80.100.30.4.50D.C 50 Hz

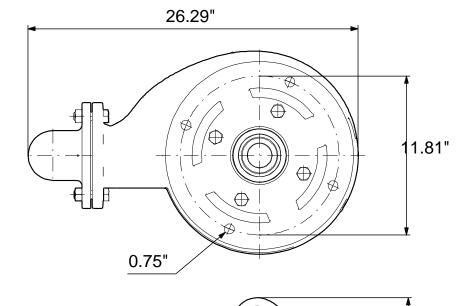


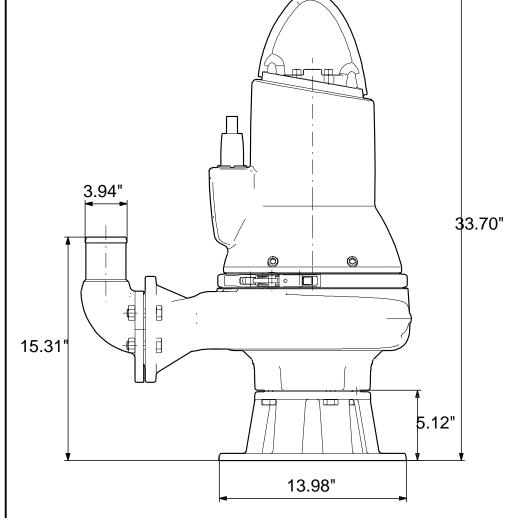
Note! All units are in [mm] unless otherwise stated. Disclaimer: This simplified dimensional drawing does not show all details.



Date: 11/13/2018

98625966 SL1.80.100.30.4.50D.C 50 Hz



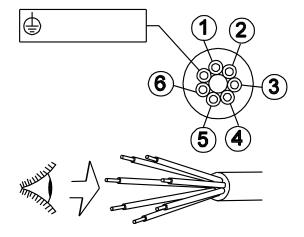


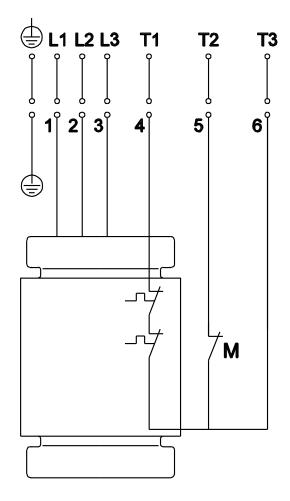
Note! All units are in [mm] unless otherwise stated. Disclaimer: This simplified dimensional drawing does not show all details.



Date: 11/13/2018

98625966 SL1.80.100.30.4.50D.C 50 Hz





All units are [mm] unless otherwise presented.