Position | Qty.

. Description

1

HYDRO MULTI-E 4 CRIE3-08



Note! Product picture may differ from actual product

Product No.: 98486680

GRUNDFOS Hydro Multi-E booster sets are designed for the transfer and pressure boosting of clean water in waterworks, blocks of flats, hotels, industry, hospitals, schools, etc.

GRUNDFOS Hydro Multi-E booster set consists of 2 to 4 CRIE pumps coupled in parallel and mounted on a common base frame provided with all the necessary fittings.

Hydro Multi-E is mounted on a common base frame made of stainless steel (DIN W.-Nr. 1.4301). On the suction side are fitted a suction manifold (DIN W.-Nr. 1.4401 or DIN W.-Nr. 1.4571), a pressure switch mounted on a drainable valve and an isolating valve. On the discharge side of the pumps are fitted a non-return valve, an isolating valve, a pressure gauge, two pressure transmitters mounted on a drainable valve a diaphragm tank and a stainless steel discharge manifold (DIN W.-Nr. 1.4401 or DIN W.-Nr. 1.4571).

The Hydro Multi-E is fitted with an on/off-switch for the supply voltage.

The Hydro Multi-E is designed for maintaining a constant pressure regardless of flow changes and fluctuation.

The internal PI-controller regulates the number of running pumps and the speed of the pumps according to the required flow.

The system can be operated directly on the panel of any of the pumps or via Grundfos GO (available as accessory)

Besides the system features:

- 2 Digital outputs
- 2 Digital inputs (one used for dry run protection)
- 2 Analogue inputs (one used for discharge pressure sensor)

Multi-Master functionality

2 Limit functions

Set-point influence function

Pipe filling function

High efficient PM motors

Available communication protocols:

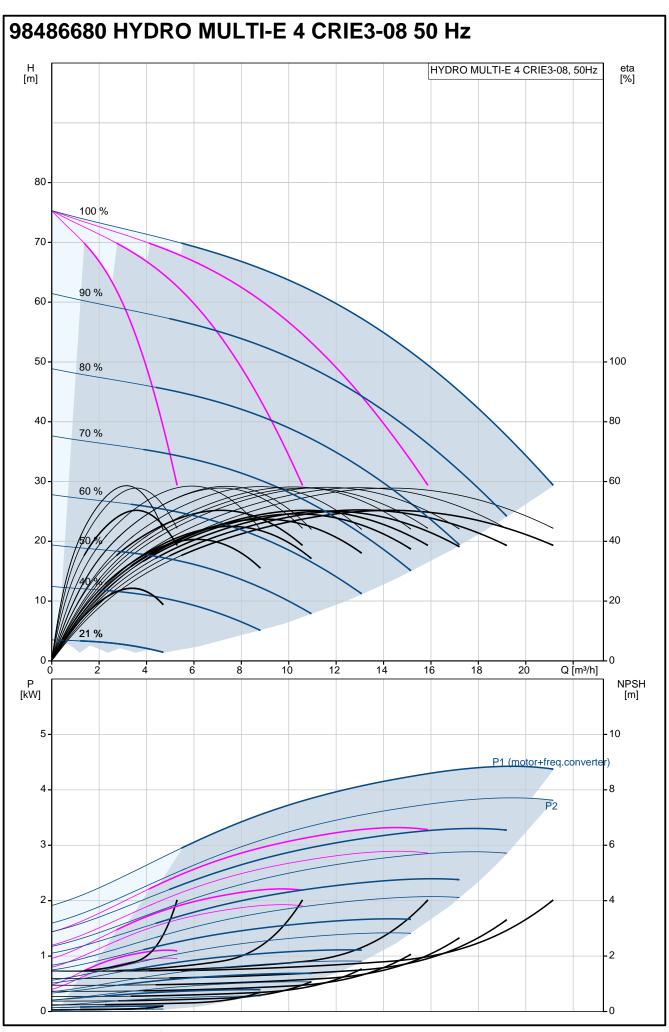
- •LON
- Profibus
- Modbus
- •SMS/GSM/GPRS
- •GRM
- BACnet
- BACnet IP
- •Modbus TCP
- PROFINET

When delivered, the GRUNDFOS Hydro Multi-E booster set is factory tested and ready for operation.

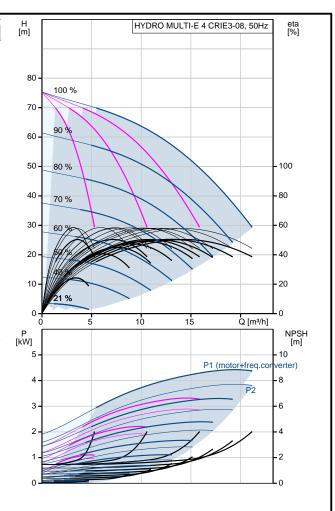
Liquid:

Pumped liquid: Water
Liquid temperature range: 5 .. 60 °C
Liquid temperature during operation: 20 °C
Density: 998.2 kg/m³

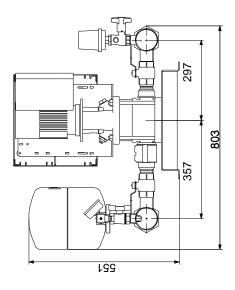
Position	Qty.	Description	
		Materials:	
		Pump housing:	Stainless steel
		i amp nousing.	Otali 11033 31001
		Installation:	
		Maximum operating pressure:	10 bar
		Maximum inlet pressure:	PN 10 bar
		Flange standard:	DIN ISO 7/1
		Manifold inlet:	R 2 1/2
		Manifold outlet:	R 2 1/2
		Electrical data:	
		IE Efficiency class:	IE5
		Power (P2) main pump:	1.1 kW
		Mains frequency:	50 Hz
		Rated voltage:	3 x 380-415 V
		Phase main pump: Rated current:	1 11.4 A
		Start. method:	electronically
		Enclosure class (IEC 34-5):	IP54
		Liciosure class (IEC 34-3).	1534
		Tank:	
		Volume of pressure tank:	81
		Diaphragm tank:	Yes
		-	
		Others:	
		Net weight:	163 kg
		Gross weight:	175 kg
		Shipping volume:	0.6 m ³
		Language:	GB
	I	I	

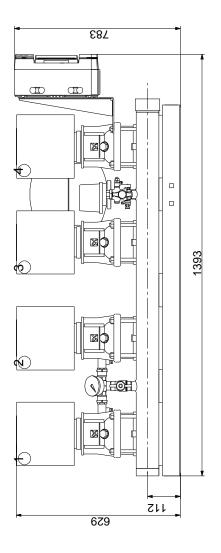


5					
Description Val General information:	Value				
CR	DRO MULTI-E 4 IE3-08				
	86680				
	1495953478				
Technical:					
Min flow system: 0.39	5 m³/h				
Max flow: 21.6	6 m³/h				
Head max: 74 i	m				
	IE3-08				
Number of pumps: 4					
Materials:					
Pump housing: Sta	inless steel				
Manifolds: Sta	inless steel				
Installation:					
Maximum operating pressure: 10 l	oar				
Maximum inlet pressure: PN	10 bar				
Flange standard: DIN	I ISO 7/1				
Manifold inlet: R 2	1/2				
Manifold outlet: R 2	1/2				
Liquid:					
Pumped liquid: Wa	ter				
Liquid temperature range: 5	60 °C				
Liquid temperature during operation: 20 °	C.C.				
Density: 998	3.2 kg/m ³				
Electrical data:					
IE Efficiency class: IE5					
Power (P2) main pump: 1.1	kW				
Mains frequency: 50 I	Hz				
Rated voltage: 3 x	380-415 V				
Phase main pump: 1					
Rated current: 11.4	4 A				
Start. method: elec	ctronically				
Enclosure class (IEC 34-5): IP5					
Tank:					
Volume of pressure tank: 8 I					
Diaphragm tank: Yes	3				
Others:					
Net weight: 163	kg				
Gross weight: 175					
Shipping volume: 0.6					
Language: GB					
	rnational				



98486680 HYDRO MULTI-E 4 CRIE3-08 50 Hz





Note! All units are in [mm] unless others are stated. Disclaimer: This simplified dimensional drawing does not show all details.

