

Date: 02/02/2021

Qty. | Description

1 MTA 120-180 A-W-A-B



Note! Product picture may differ from actual product

Product No.: 97989292

Low pressure immersible centrifugal pump for installation, in filtering systems or conveyer systems in the machine tool industry.

The pump has the following characteristics:

- The pump is closed-coupled without shaft seal.

Phase: - The pump is fitted with a 3-phase integrated motor.

- Open impeller allows particles to pass through pump Impeller: - Impeller is made of PAA GF50.

- Motor stool and pump housing are made of cast iron.

- The pump has no wearing parts.

Immersion depth: 183 mmmm

Liquid:

Pumped liquid: Water
Liquid temperature range: 0 .. 60 °C
Selected liquid temperature: 20 °C
Density: 998.2 kg/m³

Technical:

Rated flow: 100 l/min
Rated head: 7.2 m
Approvals on nameplate: CE
Cable entry: 22

Materials:

Pump housing: Cast iron

DIN W.-Nr. GG20 ASTM A48-CL30

Impeller: PAA GF50

Installation:

Maximum ambient temperature: 40 °C
Pump outlet: G 1 1/4
Port-to-port length: 183 mm

Electrical data:

Power input - P1: 440 W Mains frequency: 50 Hz



Date: 02/02/2021

Qty. | Description

Rated voltage: 3 x 220-240 D / 380-415 Y V

Service factor: 1.15

Rated current: 1.47/0.87 A
Starting current: 500 %
Rated speed: 2920 rpm
Motor efficiency at full load: 75.8 %
Enclosure class (IEC 34-5): IP54
Insulation class (IEC 85): F

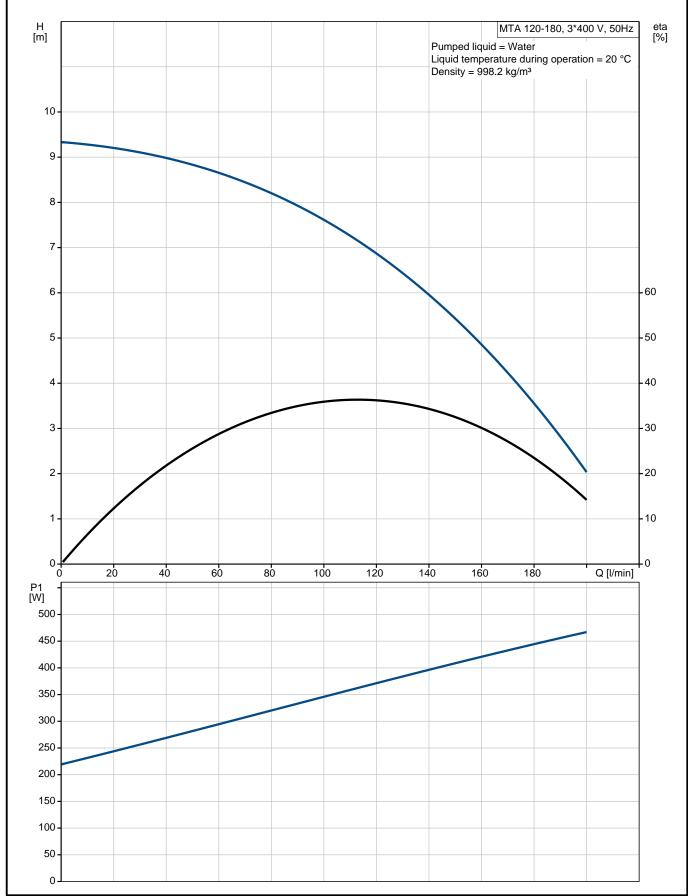
Others:

Net weight: 16 kg Gross weight: 18.1 kg Shipping volume: 0.026 m³



Date: 02/02/2021

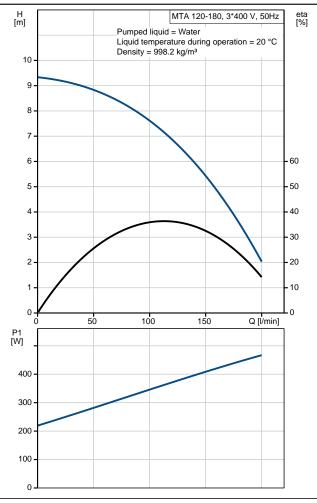
97989292 MTA 120-180 A-W-A-B 50 Hz

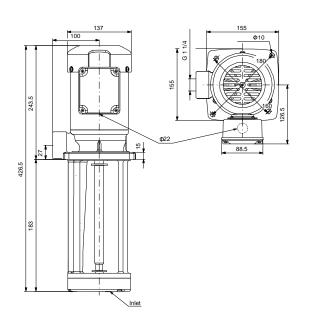




Date: 02/02/2021

Description	Value
General information:	
Product name:	MTA 120-180 A-W-A-B
Product No:	97989292
EAN number:	5710627482206
Price:	
Technical:	
Rated flow:	100 l/min
Rated head:	7.2 m
Maximum head:	9.3 m
Head max:	9.3 m
Approvals on nameplate:	CE
Pump version:	A
Model:	Α
Cable entry:	22
Materials:	
Pump housing:	Cast iron
Pump housing:	DIN WNr. GG20
Pump housing:	ASTM A48-CL30
Impeller:	PAA GF50
Material code:	A
Installation:	
Maximum ambient temperature:	40 °C
Pump outlet:	G 1 1/4
Port-to-port length:	183 mm
Connect code:	W
Liquid:	
Pumped liquid:	Water
Liquid temperature range:	0 60 °C
Selected liquid temperature:	20 °C
Density:	998.2 kg/m³
Electrical data:	
Power input - P1:	440 W
Mains frequency:	50 Hz
Rated voltage:	3 x 220-240 D / 380-415 Y V
Service factor:	1.15
Rated current:	1.47/0.87 A
Starting current:	500 %
Rated speed:	2920 rpm
Motor efficiency at full load:	75.8 %
Enclosure class (IEC 34-5):	IP54
Insulation class (IEC 85):	F
Motor protec:	NO
Controls:	
Pos term box:	9
Others:	3
	16 kg
Net weight: Gross weight:	16 kg
	18.1 kg
Shipping volume:	0.026 m³

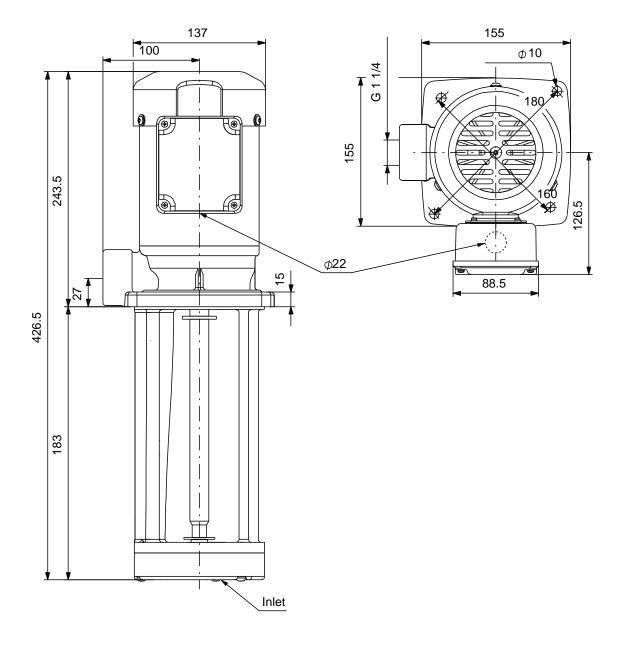






Date: 02/02/2021

97989292 MTA 120-180 A-W-A-B 50 Hz



Note! All units are in [mm] unless others are stated. Disclaimer: This simplified dimensional drawing does not show all details.