

.....

Date:

29/08/2019

Qty. | Description

1

TPE 80-340/4-S A-F-A-BQQE



Note! Product picture may differ from actual product

Product No.: 96275968

Single-stage, close-coupled, volute pump with in-line suction and discharge ports of identical diameter. The pump is of the top-pull-out design, i.e. the power head (motor, pump head and impeller) can be removed for maintenance or service while the pump housing remains in the pipework.

TPE 80-340/4-S A-F-A-BQQEThe pump is fitted with an unbalanced rubber bellows seal. TPE 80-340/4-S A-F-A-BQQETPE 80-340/4-S A-F-A-BQQETPE 80-340/4-S A-F-A-BQQEThe shaft seal is according to EN 12756. Pipework connection is via PN 16 DIN flanges (EN 1092-2 and ISO 7005-2).

Pipework connection is via PN 16 DIN flanges (EN 1092-2 and ISO 7005-2).

The pump is fitted with a fan-cooled asynchronous motor.

The motor includes a frequency converter and PI controller in the motor terminal box. This enables continuously variable control of the motor speed, which again enables adaptation of the performance to a given requirement.

The pump is fitted with a differential-pressure sensor.

Further product details

The pump is suitable for applications requiring pressure control. The pump is fitted with a differential-pressure transmitter registering the differential pressure across the pump and enabling constant pressure or proportional-pressure control of the pump.

A control panel enables setting of required setpoint as well as setting of pump to "Min." or "Max." operation or to "Stop". The control panel has indicator lights for "Operation" and "Fault".

Communication with the pump is possible by means of the Grundfos GO Remote (accessory). The remote control enables further settings as well as reading out of a number of parameters such as "Actual value", "Speed", "Power input" and total "Power consumption".

The product's minimum efficiency index (MEI) is greater or equal to 0.70. This is by the Commission Regulation (EU) considered as an indicative benchmark for best-performing water pump available on the market as from 1 January 2013.

Pump

Pump housing and pump head are electrocoated to improve the corrosion resistance.

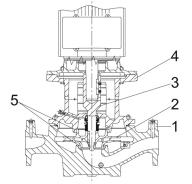
Electrocoating includes:

- 1) Alkaline-based cleaning.
- 2) Pretreatment with zinc phosphate coating.
- 3) Cathodic electrocoating (epoxy).
- 4) Curing of paint film at 200-250 °C.



Date:

29/08/2019



- 1: Pump housing
- 2: Impeller
- 3: Stub shaft
- 4: Pump head/motor stool
- 5: Wear rings

The pump housing is provided with a replaceable brass neck ring to reduce the amount of liquid running from the outlet side of the impeller to the inlet side. The impeller is secured to the shaft with a nut.

The pump is fitted with an unbalanced rubber bellows seal with torque transmission across the spring and around the bellows. Due to the bellows, the seal does not wear the shaft, and the axial movement is not prevented by deposits on the shaft.

Primary seal:

- Rotating seal ring material: silicon carbide (SiC)
- Stationary seat material: silicon carbide (SiC)

This material pairing is used where higher corrosion resistance is required. The high hardness of this material pairing offers good resistance against abrasive particles.

Secondary seal material: EPDM (ethylene-propylene rubber)

EPDM has excellent resistance to hot water. EPDM is not suitable for mineral oils.

A circulation of liquid through the duct of the air vent screw ensures lubrication and cooling of the shaft seal. The flanges have tappings for mounting of pressure gauges.

The motor stool forms connection between the pump housing and the motor, and is equipped with a manual air vent screw for venting of the pump housing and the shaft seal chamber. The sealing between motor stool and pump housing is an O-ring.

The central part of the motor stool is provided with guards for protection against the shaft and coupling. The pump shaft is fastened directly on the motor shaft with key and set screws.

Motor

The motor is a totally enclosed, fan-cooled motor with principal dimensions to IEC and DIN standards. Electrical tolerances comply with IEC 60034.

The motor is flange-mounted with free-hole flange (FF).

Motor-mounting designation in accordance with IEC 60034-7: IM B 5, IM V 1 (Code I) / IM 3001, IM 3011 (Code I).

The motor efficiency is classified as IE3 in accordance with IEC 60034-30-1.

The motor requires no external motor protection. The motor control unit incorporates protection against slow- and quick-rising temperatures, e.g. constant overload and stalled conditions.

TPE 80-340/4-S A-F-A-BQQEThe terminal box holds terminals for these connections:

- pump start/stop input (potential-free contact)
- remote setpoint setting via analog signal, 0-10 V, 0(4)-20 mA
- 10 V voltage supply for setpoint potentiometer, Imax = 5 mA
- one analog sensor input, 0-10 V, 0(4)-20 mA; the factory-fitted pressure sensor is connected to this input
- 24 V voltage supply for sensor, Imax = 40 mA



29/08/2019

- one digital input

- two potential-free fault signal relays with changeover contact, reporting "Fault", "Operation" or "Ready"
- RS-485 GENIbus connection
- interface for Grundfos CIM fieldbus module.

TPE 80-340/4-S A-F-A-BQQEThe terminal box holds terminals for these connections:

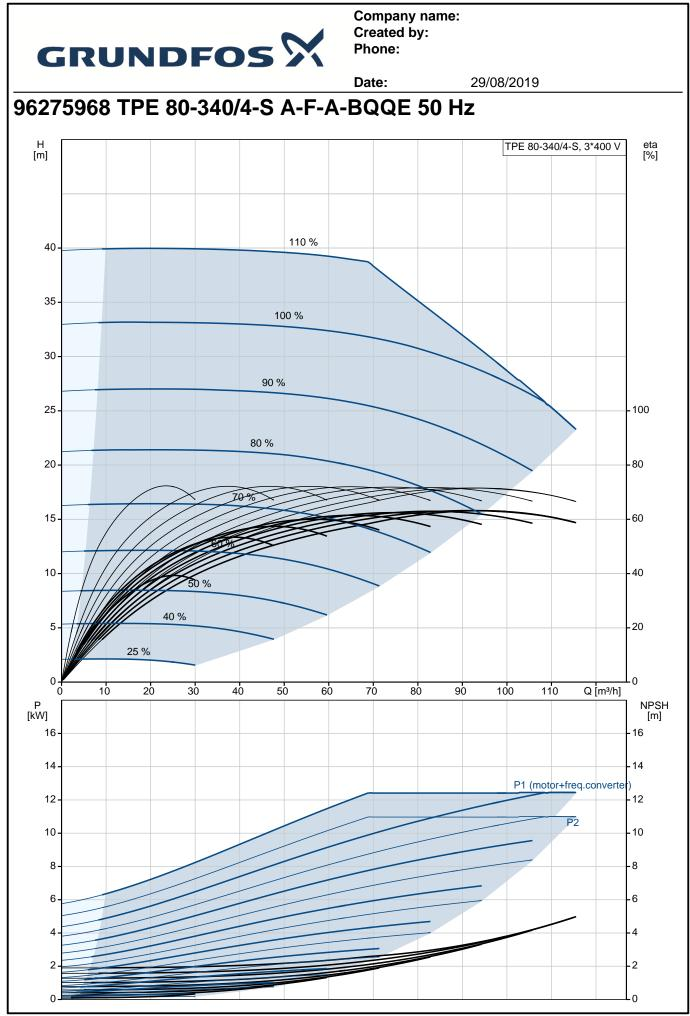
- pump start/stop input (potential-free contact)
- remote setpoint setting via analog signal, 0-10 V, 0(4)-20 mA
- 10 V voltage supply for setpoint potentiometer, Imax = 5 mA
- one analog sensor input, 0-10 V, 0(4)-20 mA; the factory-fitted pressure sensor is connected to this input
- 24 V voltage supply for sensor, Imax = 40 mA
- one digital input
- two potential-free fault signal relays with changeover contact, reporting "Fault", "Operation" or "Ready"
- cable for communication between the two power heads
- selector switch for alternating operation and standby operation
- RS-485 GENIbus connection
- interface for Grundfos CIU fieldbus module.

Technical data

Controls: Frequency converter:	Built-in
Liquid: Pumped liquid: Liquid temperature range: Selected liquid temperature: Density at selected liquid temper	Water -25 120 °C 20 °C rature: 998.2 kg/m ³
Technical: Pump speed on which pump dat Rated flow: Rated head: Actual impeller diameter: Primary shaft seal: Curve tolerance:	a are based: 1460 rpm 91.2 m³/h 28.8 m 309 mm BQQE ISO9906:2012 3B
Materials: Pump housing: Impeller:	Cast iron EN-JL1040 ASTM A48-40 B Cast iron EN-JL1030 ASTM A48-30 B
Installation: Range of ambient temperature: Maximum operating pressure: Flange standard: Pipe connection: Pressure rating: Port-to-port length: Flange size for motor:	-20 40 °C 16 bar DIN DN 80 PN 16 620 mm FF300
Electrical data: Motor type: IE Efficiency class: Rated power - P2: Mains frequency:	160MB IE3 11 kW 50 Hz



		Date:	29/08/2019
ty.	Description		
	Rated voltage:	3 x 380-480 V	
	Rated current:	22.0-17.8 A	
	Cos phi - power factor:	0.91-0.90	
	Rated speed:	240-1750 rpm	
	Efficiency:	IE3 91,4%	
	Motor efficiency at full load:	91.4 %	
	Number of poles:	4	
	Enclosure class (IEC 34-5):	IP55	
	Insulation class (IEC 85):	F	
	Motor No:	86906160	
	Others:		
	Minimum efficiency index, MEI	: 0.70	
	ErP status:	EuP Standalone/Prod.	
	Net weight:	252 kg	
	Gross weight:	285 kg	
	Shipping volume:	1.14 m ³	
	Danish VVS No.:	381925340	



Printed from Grundfos Product Centre [2019.04.002]

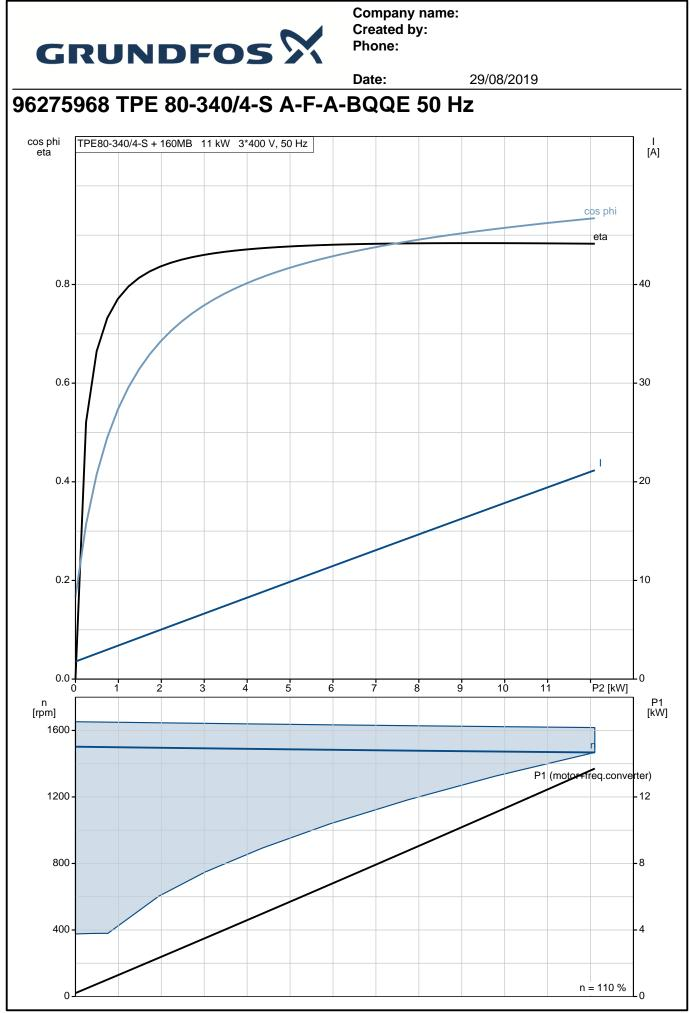


		Date:	29/08/2019
Description	Value	H [m]	TPE 80-340/4-S, 3*400 V
General information:			
Product name:	TPE 80-340/4-S A-F-A-BQQE	40 -	110 %
Product No:	96275968		
EAN number:	5700830064368	35 -	100 %
	5700830064368		
Price:	8.972,00 GBP	30 -	
Technical:			90 %
Pump speed on which pump data are based:	1460 rpm	25 -	- 100
Rated flow:	91.2 m³/h	20 -	80
Rated head:	28.8 m		10%
Head max:	340 dm	15-	60
Actual impeller diameter:	309 mm	10-	40
Primary shaft seal:	BQQE		30 %
Curve tolerance:	ISO9906:2012 3B	5-	40 % - 20
Pump version:	А		5 %
Model:	А		
Materials:		0 2	20 40 60 80 100 Q [m³/h]
Pump housing:	Cast iron	P [kW]	NP [r
	EN-JL1040		
	ASTM A48-40 B	14	P1 (motor+freq.converter)
Impeller:	Cast iron	12 -	P2 12
	EN-JL1030	10 -	
	ASTM A48-30 B	8-	8
Material code:	A	6-	6
Installation:		4-	4
Range of ambient temperature:	-20 40 °C	2-	2
Maximum operating pressure:	16 bar	0	0
Flange standard:	DIN	i	
Pipe connection:	DN 80	308 308	
Pressure rating:	PN 16		210 210
Port-to-port length:	620 mm		<u>*~~~</u>
Flange size for motor:	FF300		
Connect code:	F		
Liquid:			
Pumped liquid:	Water	Rp 1/4	
Liquid temperature range:	-25 120 °C	•	
Selected liquid temperature:	20 °C	80 243 226	620 8
Density at selected liquid temperature:	998.2 kg/m³	te the test of	
Electrical data:			M16
Motor type:	160MB	+	
IE Efficiency class:	IE3		
Rated power - P2:	11 kW		
Mains frequency:	50 Hz		
Rated voltage:	3 x 380-480 V	। (
Rated current:	22.0-17.8 A		
Cos phi - power factor:	0.91-0.90		
Rated speed:	240-1750 rpm		
Efficiency:	IE3 91,4%		
Motor efficiency at full load:	91.4 %	F.U.	
Number of poles:	4		
Enclosure class (IEC 34-5):	IP55		·
Insulation class (IEC 85):	F	600 min	1 : Digital input
Motor protec:	YES		9 - GND (frame) 8 - 24 V 7 : Sensor input B : R5-468 B
Motor No:	86906160		B: RS-465B Y: Screen A: RS-465A
Controls:			
Control panel:	BS		6: GND (frame) 5: +10 V 4: Setpoint input 3: GND (frame)
Function Module:	PUMP I/O		

Printed from Grundfos Product Centre [2019.04.002]



		Date:	29/08/2019
Description	Value		
Frequency converter:	Built-in	_	
Others:			
Minimum efficiency index, MEI :	0.70		
ErP status:	EuP Standalone/Prod.		
Net weight:	252 kg		
Gross weight:	285 kg		
Shipping volume:	1.14 m³		
Config. file no:	97912875		
Danish VVS No.:	381925340		



Printed from Grundfos Product Centre [2019.04.002]