

Date: 11/10/2018

Position | Qty. | Description

1 TPD 50-830/2 A-F-A-BQQE



Product No.: 96087256

Single-stage, close-coupled, volute twin-head pump with in-line suction and discharge ports of identical diameter. The twin-head pump is designed with two parallel power-heads. The pump is of the top-pull-out design, i.e. the power head (motor, pump head and impeller) can be removed for maintenance or service while the pump housing remains in the pipework.

Each power head is fitted with an unbalanced rubber bellows seal. The shaft seal is according to EN 12756. Pipework connection is via PN 16 DIN flanges (EN 1092-2 and ISO 7005-2).

Each power head is fitted with a fan-cooled asynchronous motor of indentical size.

Liquid:

Pumped liquid: Water
Liquid temperature range: -25 .. 120 °C
Liquid temperature during operation: 20 °C
Density: 998.2 kg/m³

Technical:

Rated flow: 51.7 m³/h
Rated head: 66.3 m
Actual impeller diameter: 245 mm
Primary shaft seal: BQQE

Curve tolerance: ISO9906:2012 3B

Materials:

Pump housing: Cast iron

EN-JL1040

ASTM A48-40 B

Impeller: Cast iron

EN-JL1030 ASTM A48-30 B

Installation:

Range of ambient temperature: -30 .. 60 °C Maximum operating pressure: 16 bar Flange standard: DIN Pipe connection: **DN 50** Pump inlet: **DN 50 DN 50** Pump outlet: PN 16 Pressure rating: (@):440 mm FF300 Flange size for motor:

Electrical data:

Motor type: 160LB IE Efficiency class: IE3

Rated power - P2: 2 x 18.5 kW
Power (P2) required by pump: 18.5 kW
Mains frequency: 50 Hz



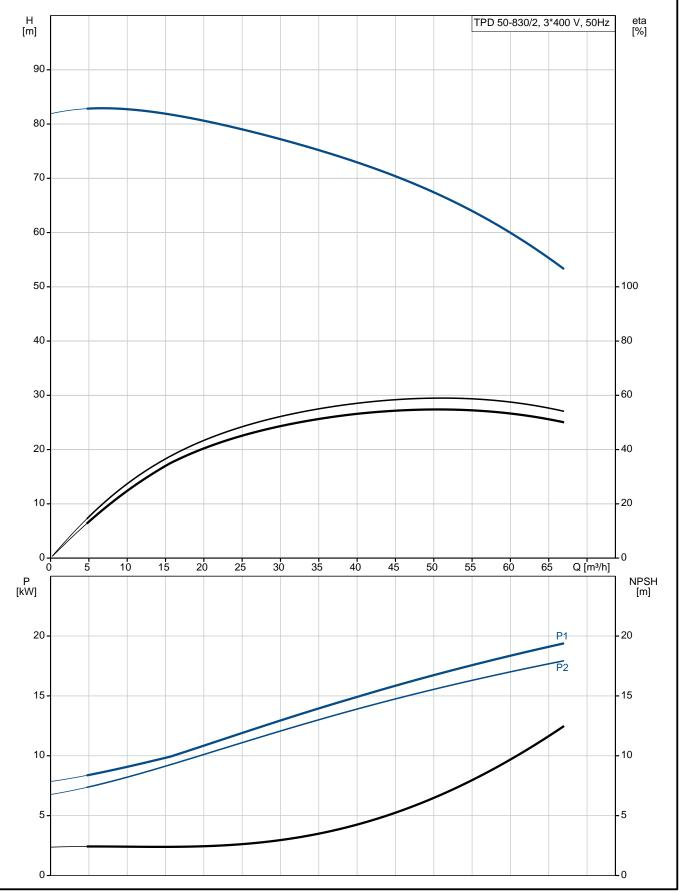
Date: 11/10/2018

				11/10/2010
Position	Qty.	Description		
		Rated voltage:	3 x 380-415D/660-690Y V	
		Rated current:	34,5-32,5/20,0-18,8 A	
		Starting current:	830-980 %	
		Cos phi - power factor:	0.89-0.85	
		Rated speed:	2940-2950 rpm	
		Efficiency:	IE3 92,4%	
		Motor efficiency at full load:	92.4 %	
		Motor efficiency at 3/4 load:	93.2 %	
		Motor efficiency at 1/2 load:	93.2 %	
		Number of poles:	2	
		Enclosure class (IEC 34-5):	55 Dust/Jetting	
		Insulation class (IEC 85):	F	
		modiation class (IEO 00).	1	
		Others:		
		Minimum efficiency index, MEI	: 0.70	
		ErP status:	EuP Standalone/Prod.	
		Net weight:	361 kg	
		Gross weight:	385 kg	
		Shipping volume:	0.64 m ³	
		Country of origin:	HU	
		Custom tariff no.:	84137065	
	l			



Date: 11/10/2018

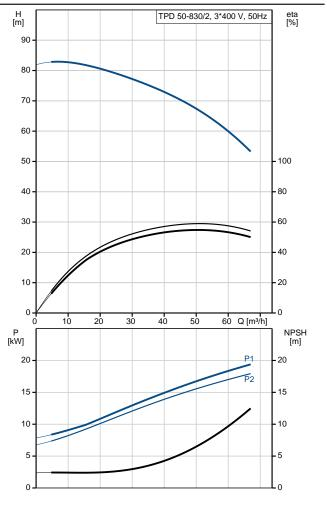
96087256 TPD 50-830/2 A-F-A-BQQE 50 Hz





Date: 11/10/2018

Description	Value
General information:	
Product name:	TPD 50-830/2 A-F-A-BQQE
Product No:	96087256
EAN number:	5700395312225
Technical:	
Rated flow:	51.7 m³/h
Rated head:	66.3 m
Head max:	830 dm
Actual impeller diameter:	245 mm
Primary shaft seal:	BQQE
Curve tolerance:	ISO9906:2012 3B
Pump version:	A
Model:	A
Materials:	
Pump housing:	Cast iron
Tamp neading.	EN-JL1040
	ASTM A48-40 B
Impeller:	Cast iron
IIIpoliët.	EN-JL1030
	ASTM A48-30 B
Material code:	A A A A A A A A A A A A A A A A A A A
Installation:	A
	20 00 %0
Range of ambient temperature:	-30 60 °C
Maximum operating pressure:	16 bar
Flange standard:	DIN
Pipe connection:	DN 50
Pump inlet:	DN 50
Pump outlet:	DN 50
Pressure rating:	PN 16
(@)	440 mm
Flange size for motor:	FF300
Connect code:	F
Liquid:	
Pumped liquid:	Water
Liquid temperature range:	-25 120 °C
Liquid temperature during operation:	20 °C
Density:	998.2 kg/m³
Electrical data:	
Motor type:	160LB
IE Efficiency class:	IE3
Rated power - P2:	2 x 18.5 kW
Power (P2) required by pump:	18.5 kW
Mains frequency:	50 Hz
Rated voltage:	3 x 380-415D/660-690Y V
Rated current:	34,5-32,5/20,0-18,8 A
Starting current:	830-980 %
Cos phi - power factor:	0.89-0.85
Rated speed:	2940-2950 rpm
Efficiency:	IE3 92,4%
Motor efficiency at full load:	92.4 %
Motor efficiency at 3/4 load:	93.2 %
Motor efficiency at 1/2 load:	93.2 %
Number of poles:	2
Enclosure class (IEC 34-5):	55 Dust/Jetting
Insulation class (IEC 85):	F
Motor protec:	PTC
Motor No:	87420023
	ひょうといひとい





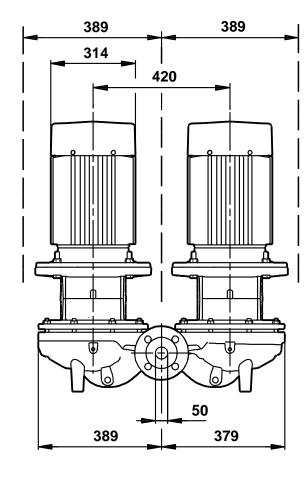
Date: 11/10/2018

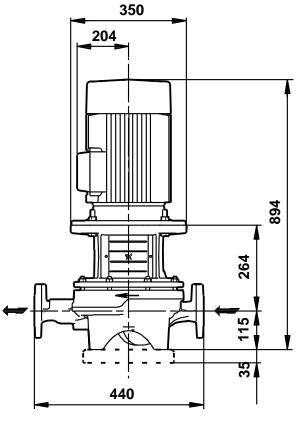
Description	Value
Minimum efficiency index, MEI :	0.70
ErP status:	EuP Standalone/Prod.
Net weight:	361 kg
Gross weight:	385 kg
Shipping volume:	0.64 m³
Country of origin:	HU
Custom tariff no.:	84137065

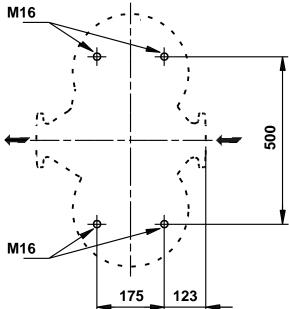


Date: 11/10/2018

96087256 TPD 50-830/2 A-F-A-BQQE 50 Hz





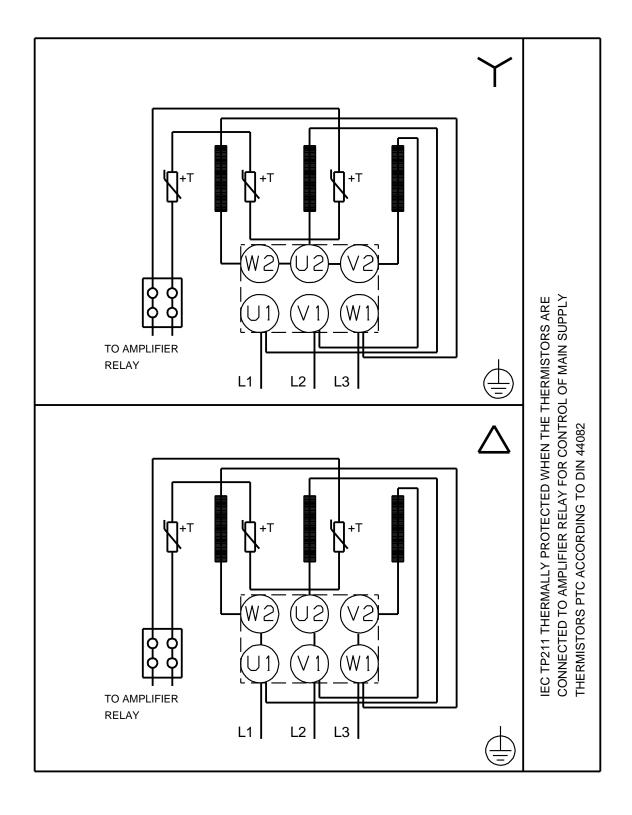


Note! All units are in [mm] unless others are stated. Disclaimer: This simplified dimensional drawing does not show all details.



Date: 11/10/2018

96087256 TPD 50-830/2 A-F-A-BQQE 50 Hz



Note! All units are in [mm] unless others are stated.