

Technical data

Company name Contact Phone number e-mail address

	О	pe	rati	ing	data	1
--	---	----	------	-----	------	---

Pumpe type	Single head pum	p	Fluid		Water, pure
No. of pumps /	Reserve	1 / 0	Operating temperature t A	°C	4
Nominal flow	m³/h	0	pH-value at tA		7
Nominal head	m	0	Density at t A kg	₃/m³	1000
Static head	m	0	Kin. viscosity at t A mr	n²/s	1.569
Inlet pressure	kPa	0	Vapor pressure at t A	kPa	100
Environmental ter	mperature °C	20	Solids		0
Av ailable system	NPSH m	0	Altitude	m	0

Pump data

Make	Lowara				Nominal	m³/h		()
Speed		rpm 2	2900	Flow	Max-	m³/h	22		
Number of sta	ages		1		Min-	m³/h			
Max. casing p	ressure	kPa			Nominal	m			
Max. working	pressure	kPa	335.4	Head	at Qmax	m	11		
Head H(Q=0)		m	34		at Qmin	m	34.2		
Weight		kg	32	Shaft power		kW		()
	Max.	mm		Max. shaft power	er	kW			
Impeller R	designed	mm		Efficiency (Hyc	raulic+Motor+Driv	(e) %			
	Min.	mm		NPSH 3%		m			

Pump Materials

np Materials		Shaft Seal	
Volute Casing	Cast iron	Unbalanced mechanical seal	Burgmann
Casing Cover	Cast iron	eMG12 (-25 / +90 °C)	
Impeller	Stainless steel / AISI 304	1. Rotating ring	Carbon graphite resin impregnated
Stub shaft	Stainless steel / AISI 316L	2. Stationary ring	SiC, silicon carbide, sintered press.les
Wear Ring	Stainless steel / AISI 304	3. Secondary seal	Ethylene propylene rubber (EPDM)
Impeller lock nut and washer	Stainless steel / AISI 304	4. Springs	CrNiMo - Steel
Impeller key	Stainless steel / AISI 316L	5. Others	EPDM - WRAS
Fill and drain plugs	Nickel-plated brass	Gaskets of the pump	Ethylene propylene rubber (EPDM)
, ,	·	Code	B/ESIC-Q7EGG/Y10-WA

Motor data

Manuf a Specif i		Lowara Three phase e-SM m		460 V	Speed Frame size	2900 rpm 90R	Insulation class Colour	B RAL 5010
Туре		ESM90R/315 LNEE	Electric current	4.32 A				
Rated	power	1.5 kW	Degree of protection	n IP 55				

Remarks:

9/29/2021 Project Created by Last update LNEEE32-160/15/EP05CS4 9/29/2021 Block Created on



Performance curve

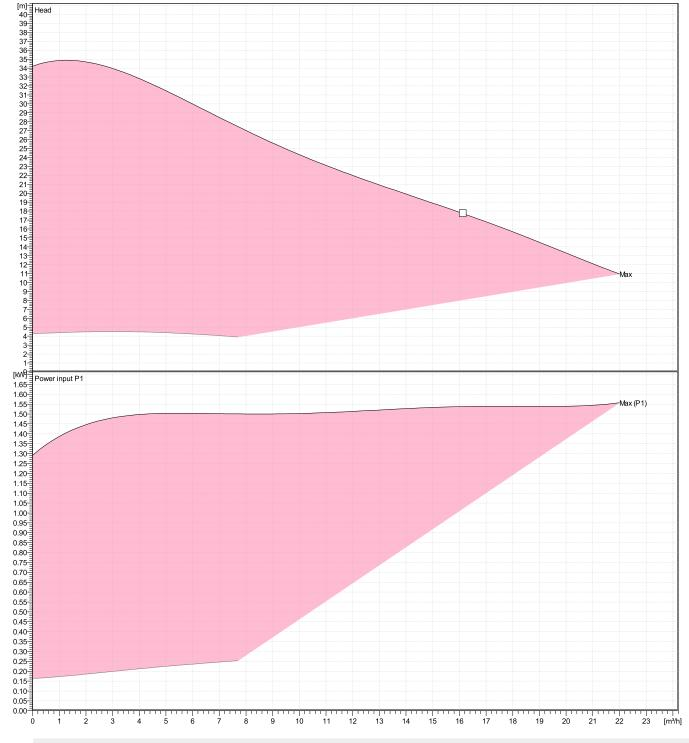
Company name Contact Phone number e-mail address

Hydraulic data

Operating Data S	pecification	Hydraulic data (duty point)	Impeller design	
Flow	0 m³/h	Flow	Impeller R	0 mm
Head	0 m	Head	Frequency	50 Hz
Static head	0 m		Speed	2900 rpm

Power datas referced to:

Water, pure [100%]; 4°C; 1000kg/m³; 1.57mm²/s Performance according to ISO 9906:2012 – Grade 3B





Dimensions


Company name Contact Phone number e-mail address

Connections

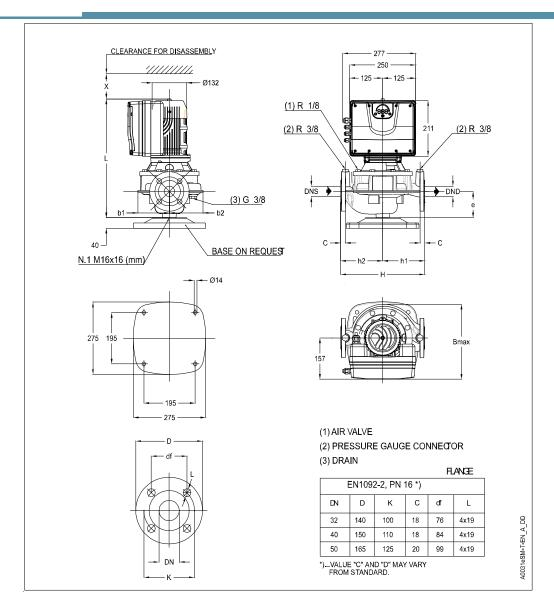
Dimensions	mm/l		
b1 b2 Bmax DND DNS e H h1 h2 L	123 121 280 32 32 90 320 160 432 260		
		Total weight	31.9 kg

Suction nozzle Discharge nozzle

mm



Drawing






Total lifetime	15	Inflation rate (rate of price increases)	2 %
Annual operating time	5600	Interest rate (for investment)	3 %
Energy cost per kWh	0.00 GBP		

Power input P1

Total costs




0%	0.00 GBP	Energy
0%	0.00 GBP	Investment costs
0%	0.00 GBP	Installation & commissioning
0%	0.00 GBP	Operating cost
0%	0.00 GBP	Maintenance & repair
0%	0.00 GBP	Downtime
0%	0.00 GBP	Environmental

0.00 GBP Decommissioning

GBP

First year costs



0%	0.00 GBP	Energy (1st year)
0%	0.00 GBP	Investment costs (1st year)
0%	0.00 GBP	Installation & commissioning (1st year)
0%	0.00 GBP	Operating cost (1st year)
0%	0.00 GBP	Maintenance & repair (1st year)
0%	0.00 GBP	Downtime (1st year)
0%	0.00 GBP	Environmental (1st year)
0%	0.00 GBP	Decommissioning (1st year)

GBP

Disclaimer: The calculations and the results are based on user input values and general assumptions and provide only estimated

 Project
 Created by
 Last update
 9/29/2021

 Block
 LNEE52-160/15/EP05CS4
 Created on 9/29/2021
 9/29/2021