

Technical data

Company name Contact Phone number e-mail address

| α | rating | |
|----------|--------|--|
| | | |

| Pumpe type | Single head pum | р | Fluid | | Water, pure |
|-------------------|-----------------|-------|---------------------------|-------|-------------|
| No. of pumps | / Reserve | 1 / 0 | Operating temperature t A | °C | 4 |
| Nominal flow | m³/h | 0 | pH-value at tA | | 7 |
| Nominal head | m | 0 | Density at t A | kg/m³ | 1000 |
| Static head | m | 0 | Kin. viscosity at t A | mm²/s | 1.569 |
| Inlet pressure | kPa | 0 | Vapor pressure at t A | kPa | 100 |
| Environmental te | emperature °C | 20 | Solids | | 0 |
| Av ailable systen | n NPSH m | 0 | Altitude | m | 0 |

Pump data

| Make | Lowara | | | | Nominal | m³/h | | (|) |
|----------------|----------|-----|-------|--------------------|-------------------|------|------|---|---|
| Speed | | rpm | 2900 | Flow | Max- | m³/h | 33 | | |
| Number of sta | ges | | 1 | | Min- | m³/h | | | |
| Max. casing pr | essure | kPa | | | Nominal | m | | | |
| Max. working p | oressure | kPa | 134.4 | Head | at Qmax | m | 4.1 | | |
| Head H(Q=0) | | m | 14 | | at Qmin | m | 13.7 | | |
| Weight | | kg | 39 | Shaft power | | kW | | (|) |
| | Max. | mm | | Max. shaft power | | kW | | | |
| Impeller R | designed | mm | | Efficiency (Hydrau | ılic+Motor+Drive) |) % | | | |
| | Min. | mm | | NPSH 3% | | m | | | |

Shaft Seal

Pump Materials

| | <u> </u> | | |
|------------------------------|-----------------------------|----------------------------|---|
| Volute Casing | Cast iron | Unbalanced mechanical seal | Burgmann |
| Casing Cover | Cast iron | eMG12 (-25 / +90 °C) | |
| Impeller | Stainless steel / AISI 304 | 1. Rotating ring | Carbon graphite resin impregnated |
| Stub shaft | Stainless steel / AISI 316L | 2. Stationary ring | SiC, silicon carbide, sintered press.less |
| Wear Ring | Stainless steel / AISI 304 | 3. Secondary seal | Ethylene propylene rubber (EPDM) |
| Impeller lock nut and washer | Stainless steel / AISI 304 | 4. Springs | CrNiMo - Steel |
| Impeller key | Stainless steel / AISI 316L | 5. Others | EPDM - WRAS |
| Fill and drain plugs | Nickel-plated brass | Gaskets of the pump | Ethylene propylene rubber (EPDM) |
| | · | Code | B/ESIC-Q7EGG/Y10-WA |

Motor data

| Manufacturer Specific design | Lowara Three phase e-SM m | | 460 V | Speed Frame size | 2900 rpm 90R | Insulation class Colour | B RAL 5010 |
|---------------------------------|---------------------------|---------------------|---------|---------------------|-----------------|----------------------------|---------------|
| Туре | ESM90R/311 LNEE | Electric current | 3.32 A | | | | |
| Rated power | 1.1 kW | Degree of protectio | n IP 55 | | | | |

Remarks:

9/29/2021 Project Created by Last update LNEEE50-125/11/EP05CS4 9/29/2021 Block Created on



Performance curve

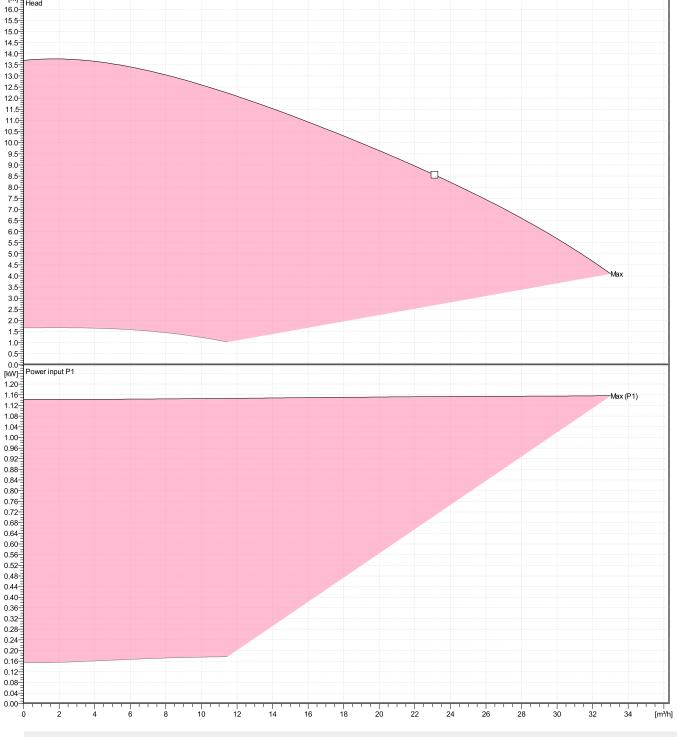
Company name Contact Phone number e-mail address

Hydraulic data

| Operating Data Specification | | Hydraulic data (duty point) | Impeller design | |
|------------------------------|--------|-----------------------------|-----------------|----------|
| Flow | 0 m³/h | Flow | Impeller R | 0 mm |
| Head | 0 m | Head | Frequency | 50 Hz |
| Static head | 0 m | | Speed | 2900 rpm |

Power datas referced to:

Water, pure [100%]; 4°C; 1000kg/m³; 1.57mm²/s Performance according to ISO 9906:2012 – Grade 3B





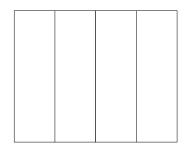
Dimensions

Company name Contact Phone number e-mail address

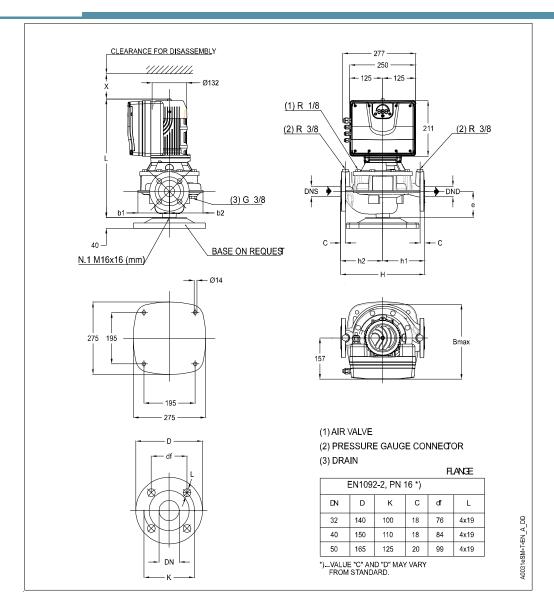
| Dimensions | mm/l | | |
|--|---|--------------|---------|
| | | | |
| b1 b2 Bmax DND DNS e e H h1 h2 L | 128 118 285 50 50 116 340 180 160 458 260 | | |
| | | Total weight | 38.9 kg |

Connections mm

Suction nozzle Discharge nozzle



Drawing



 Project
 Created by
 Last update
 9/29/2021


 Block
 LNEEE50-125/11/EP05CS4
 Created on 9/29/2021
 9/29/2021



| Total lifetime | 15 | Inflation rate (rate of price increases) | 2 % |
|-----------------------|----------|--|-----|
| Annual operating time | 5600 | Interest rate (for investment) | 3 % |
| Energy cost per kWh | 0.00 GBP | | |

Power input P1


Total costs



| 0% | 0.00 GBP | Energy |
|----|----------|------------------------------|
| 0% | 0.00 GBP | Investment costs |
| 0% | 0.00 GBP | Installation & commissioning |
| 0% | 0.00 GBP | Operating cost |
| 0% | 0.00 GBP | Maintenance & repair |
| 0% | 0.00 GBP | Downtime |
| 0% | 0.00 GBP | Environmental |
| 0% | 0.00 GBP | Decommissioning |

GBP

First year costs



| 0% | 0.00 GBP | Energy (1st year) |
|----|----------|---|
| 0% | 0.00 GBP | Investment costs (1st year) |
| 0% | 0.00 GBP | Installation & commissioning (1st year) |
| 0% | 0.00 GBP | Operating cost (1st year) |
| 0% | 0.00 GBP | Maintenance & repair (1st year) |
| 0% | 0.00 GBP | Downtime (1st year) |
| 0% | 0.00 GBP | Environmental (1st year) |
| 0% | 0.00 GBP | Decommissioning (1st year) |
| | | |

GBP

Disclaimer: The calculations and the results are based on user input values and general assumptions and provide only estimated

 Project
 Created by
 Last update
 9/29/2021

 Block
 LNEE50-125/11/EP05CS4
 Created on 9/29/2021
 9/29/2021